APARTMENTS No.12 TO 15 & No.18 TO 21

HASLEMERE HEIGHTS

HASLEMERE

PHASE THREE

PRELIMINARY DETAILS

THE ART IS DEVELOPING

RUNNYMEDE

APARTMENTS No.12 TO 15 & No.18 TO 21

HASLEMERE HEIGHTS

HASLEMERE

PHASE THREE

Haslemere Heights enjoys a peaceful elevated setting within a highly desirable residential area, high up above the rooftops of the bustling streets of Haslemere's town centre. Completing the third phase of development is a pair of highly attractive apartment buildings, which balance each end of a pleasing street-scene. Luxurious duplex apartments enjoy a privileged vista of some of Surrey's finest countryside from balconies and the top floor rooms, whilst the spacious upper ground floor apartments have private gardens.

Just a third-of-a-mile from the High Street of this historic and attractive market town, each of the 2 bedroom apartments will include parking for two cars within the lower ground level garage and will be built to Runnymede's award-winning and customary high standard.





AN ABUNDANCE OF KERB APPEAL...

This concept image was created at the time of site acquisition. It has been released as part of 'preliminary' information and will be updated further into the sales and marketing process. As Runnymede places a high demand on continuous improvement and optimisation during the design stage, some changes to elevational treatment may have taken place. Our selling agent will be happy to provide latest information at your request.

...MATCHED WITH BEAUTIFULLY PLANNED INTERIOR SPACE

This spread and the following two spreads present indicative interior CGI images. Whilst representative of the houses along Hill Road they can be considered indicative of the interior spaces within the homes at this phase of development.













HASLEMERE HEIGHTS

HASLEMERE

THE HISTORIC MARKET TOWN OF HASLEMERE - THE PERFECT BACKDROP TO YOUR BRAND NEW LIFESTYLE

The 'Arts and Crafts' architecture evokes the Edwardian period and will immediately catch the eye. Intricate window surrounds, lead-work canopies and a mix of elevational treatments and styles provide external variation from one apartment building to the other. This helps to create an attractive visual complexity rarely seen in the construction of today's new homes. Mature, evergreen hedgerows create natural boundaries and optimise privacy, whilst newly planted trees will help create an 'established' feel throughout the development.

Built over four-levels, each building contains just four apartments. This presents the third phase of development, along with two additional homes that are currently subject to planning. The apartments have been designed with an appealing balance of open-plan and traditionally designed accommodation. Stylish kitchens include high quality appliances for ease of use. Cloakrooms, en suite and bathrooms enjoy contemporary designer sanitaryware.

Enter the lobby from the lower ground floor to reach the apartments above via lift or stairway. This level includes partitioned garage parking for two cars and a private store room for each apartment. A bin and cycle store are also on this level.

Two apartments are located on the upper ground floor, each enjoy a large terrace and private garden, reached via two sets of French glazed doors. The two duplex apartments are accessed on the first floor. Here you will experience two storey apartment living providing the flexible living space normally afforded in a house.

A large balcony is accessed via two sets of French glazed doors on the first level, whilst the level above includes a delightful, south-facing enclosed balcony off the principal bedroom.

Though hidden away, up above the bustling streets, you are only moments away from the many independent shops, cafés and restaurants that this beautiful market town has to offer. Surrounded by spectacular Surrey Hills countryside, a number of vibrant yet tranquil villages, excellent state and independent schools and easy access to London, it isn't surprising that Haslemere is so desirable.

Haslemere has it's own train station and Liphook station is also nearby - London can be accessed via trains to London Waterloo in under an hour. For car journeys away from Haslemere, there is easy access to the A3 and the M25 linking the motorway network, airports and further afield destinations with ease.



OVER & ABOVE

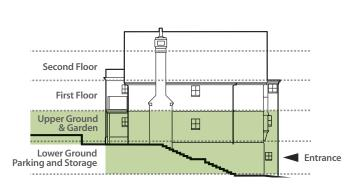


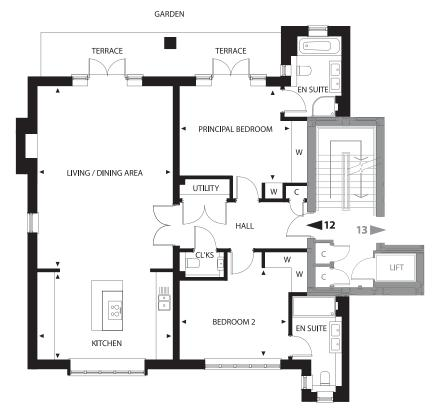
APARTMENTS No. 12 TO 15



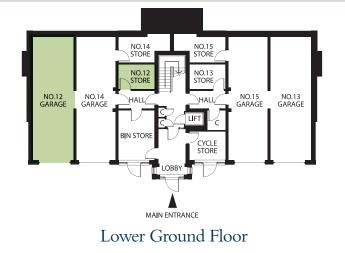
The above concept image was created at the time of site acquisition. It has been released as part of 'preliminary' information and will be updated further into the sales and marketing process. As Runnymede places a high demand on continuous improvement and optimisation during the design stage, some changes to elevational treatment may have taken place. Our selling agent will be happy to provide latest information at your request.





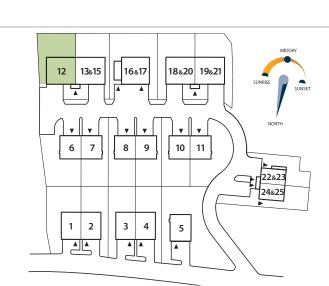


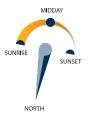
Upper Ground Floor

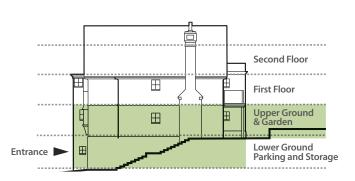


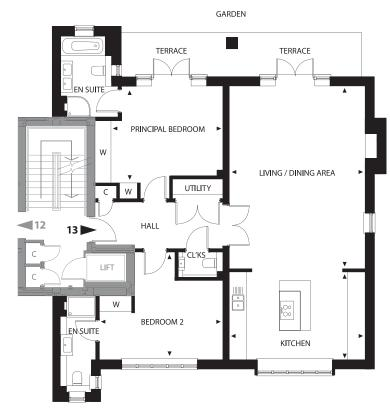
Two-bedroom apartment with private garden, lift access and lower ground garage parking

Kitchen5.2m x 3.3mLiving / Dining Area6.9m x 5.2mPrincipal Bedroom4.3m x 3.7mBedroom 24.2m x 3.5m

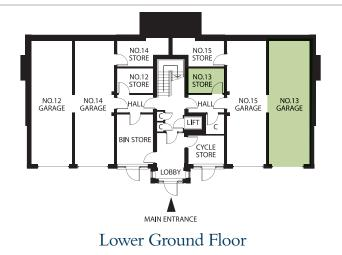






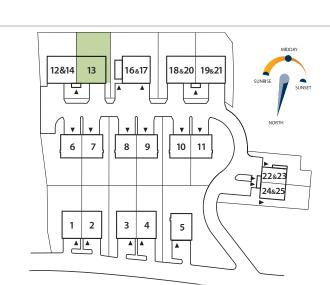


Upper Ground Floor

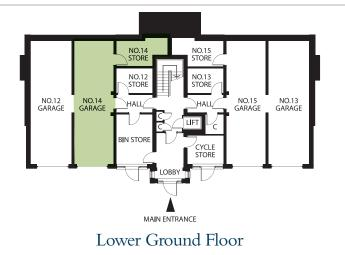


Two-bedroom apartment with private garden, lift access and lower ground garage parking

Kitchen	5.2m x 3.3m
Living / Dining Area	6.9m x 5.2m
Principal Bedroom	4.3m x 3.7m
Bedroom 2	4.7m x 4.1m

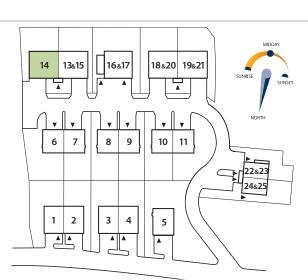


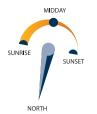


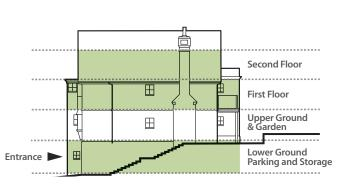


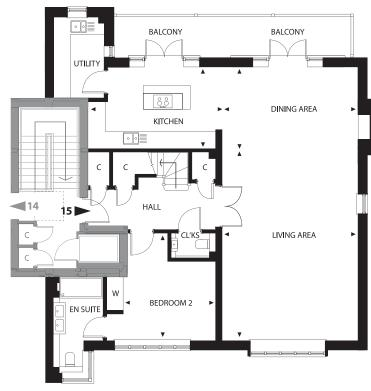
Two-bedroom duplex apartment with two private balconies, lift access and lower ground garage parking

Kitchen	5.0m x 3.1m
Dining Area	5.3m x 3.1m
Living Area	7.3m x 5.3m
Principal Bedroom	9.1m x 4.1m
Bedroom 2	4.2m x 3.5m
Study	6.0m x 2.1m





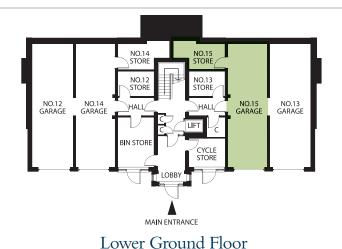






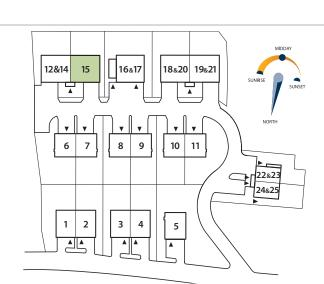
First Floor

Second Floor



Two-bedroom duplex apartment with two private balconies, lift access and lower ground garage parking

5.0m x 3.1m
5.3m x 3.1m
7.3m x 5.3m
9.1m x 4.1m
4.1m x 3.5m
6.0m x 2.1m

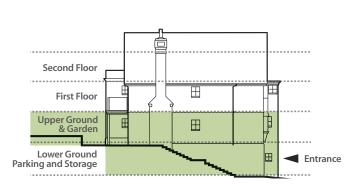


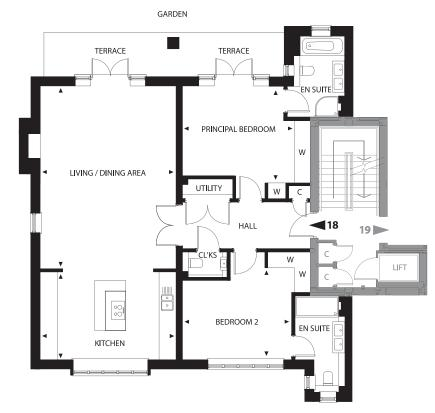
APARTMENTS No. 18 TO 21



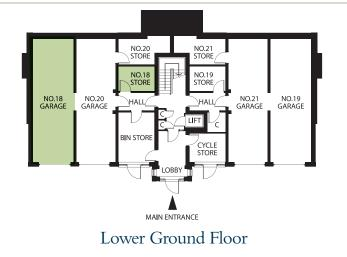
The above concept image was created at the time of site acquisition. It has been released as part of 'preliminary' information and will be updated further into the sales and marketing process. As Runnymede places a high demand on continuous improvement and optimisation during the design stage, some changes to elevational treatment may have taken place. Our selling agent will be happy to provide latest information at your request.







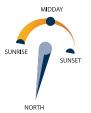
Upper Ground Floor

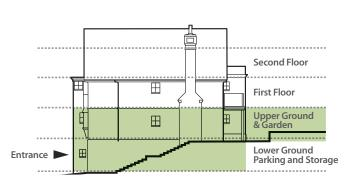


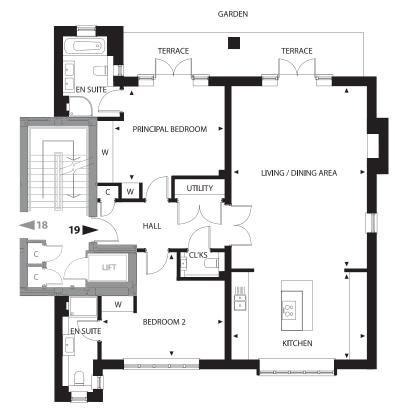
Two-bedroom apartment with private garden, lift access and lower ground garage parking

Kitchen5.2m x 3.3mLiving / Dining Area6.9m x 5.2mPrincipal Bedroom4.3m x 3.7mBedroom 24.2m x 3.5m

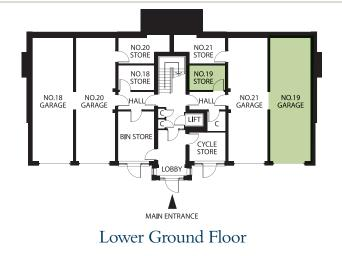






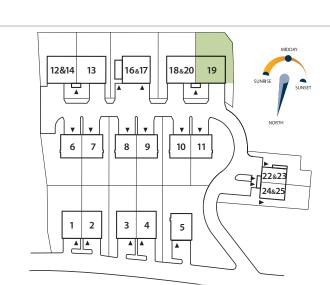


Upper Ground Floor

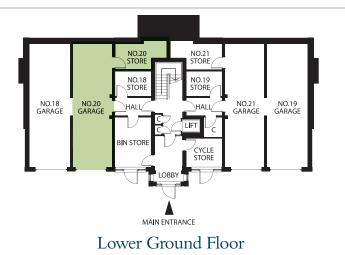


Two-bedroom apartment with private garden, lift access and lower ground garage parking

Kitchen	5.2m x 3.3m
Living / Dining Area	6.9m x 5.2m
Principal Bedroom	4.3m x 3.7m
Bedroom 2	4.7m x 4.1m

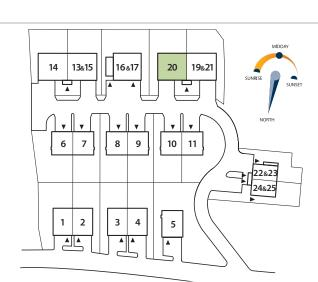


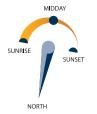


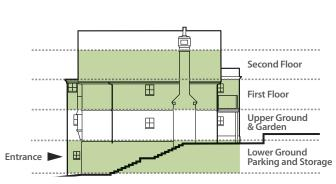


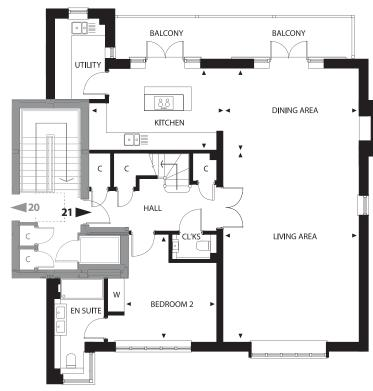
Two-bedroom duplex apartment with two private balconies, lift access and lower ground garage parking

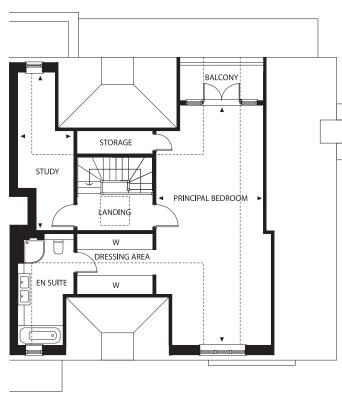
Kitchen	5.0m x 3.1m
Dining Area	5.3m x 3.1m
Living Area	7.3m x 5.3m
Principal Bedroom	9.1m x 4.1m
Bedroom 2	4.2m x 3.5m
Study	6.0m x 2.1m





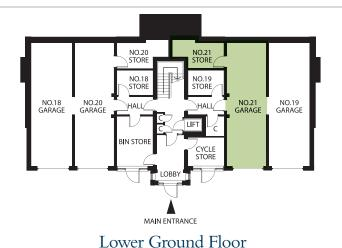






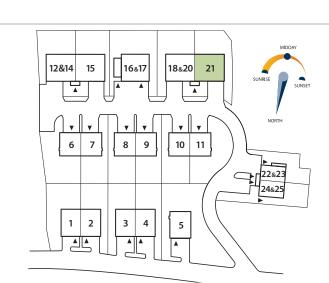
First Floor

Second Floor



Two-bedroom duplex apartment with two private balconies, lift access and lower ground garage parking

5.0m x 3.1m
5.3m x 3.1m
7.3m x 5.3m
9.1m x 4.1m
4.1m x 3.5m
6.0m x 2.1m



APARTMENTS No.12 TO 15 & No.18 TO 21 - PRELIMINARY SPECIFICATION

HASLEMERE HEIGHTS A SPECIFICATION WITH HIGHER STANDARDS

At Haslemere Heights, Runnymede Homes aims to incorporate practical, yet stylish design elements. Traditionally-built, these homes enjoy the closest attention to detail with meticulous finishing throughout. In addition, the homes feature superb standards of insulation to provide high levels of energy efficiency.

Bespoke designed kitchens by Wooden Heart combine with Siemens advanced technology appliances, luxury bathroom brands such as Hansgrohe and Villeroy and Boch also complement the desirable living space.

As the specification suggests, the homes are designed to stand the test of time and provide a lifetime of enjoyment.

CONSTRUCTION

- Traditional brick and block construction
- Clay tile hanging and special brick detail
- Concrete lower and upper ground floors; silent joists first and second floor

KITCHEN & UTILITY

- Classic 'New England' bespoke design by Wooden Heart
- Composite stone worksurfaces
- Advanced technology Siemens appliances including: integrated dishwasher, combination microwave oven, convection oven, wine cooler, 'American-style' fridge/freezer
- Contemporary utility room with plentiful storage, Siemens washing machine and tumble dryer

BATHROOM, EN SUITES & CLOAKROOMS

- Ensuites with tiled wet room-style showers
- Bathroom with Villeroy and Boch bath
- White sanitaryware throughout
- Hansgrohe thermostatically controlled showers
- Electrically heated polished chrome towel rail to all bathrooms
- V&B and Dansani vanity units
- Taps and fittings in polished chrome

HEATING & COMFORT

- Underfloor heating for comfort and economy throughout
- Modern gel fireplace to drawing room
- Heated bathroom towel rails
- Pressurised hot water system coupled to air source heat pump
- High efficiency solar roof panels
- Highest standards of insulation throughout

INTERNAL FINISH & FLOORING

- Smooth-finish plaster walls and ceilings
- Engineered Oak timber wood flooring to entrance hall
- Porcelain tile flooring to utility, bathrooms and cloakrooms.
- High quality carpet to bedrooms and landings
- Carpet runner to staircase
- 44mm four panel Oak internal doors
- Polished chrome ironmongery.
- Fully fitted wardrobes by Lawrence Walsh

LIGHTING & MEDIA

- Energy efficient LED downlights
- Pendants over kitchen island
- Polished chrome switches and sockets throughout
- High speed fibre optic media connectivity
- Pre-wired for ceiling speakers

SECURITY & PEACE OF MIND

- NACOSS approved hard wired security alarm system with keypad entry
- Mains operated smoke and heat detectors with battery back-up
- Fire Sprinkler system
- Multipoint locking to principle external doors

EXTERNAL AREAS

- Fully landscaped south-facing garden for the upper ground floor apartments
- South-facing balconies on each level of the duplex apartments
- Block paved driveway
- External security lights
- Fast EV charger for each apartment
- Enclosed bin and cycle store
- Integrated garage parking on the lower ground floor for two cars each

NEW HOMES WARRANTY

• 10-year Buildmark National House Building Council Warranty



Registered house builder





Protection for new-build home buyers



THE ART IS DEVELOPING

Established in 1975, Runnymede has been proudly creating new and individually distinctive homes for nearly 50 years. A simple yet effective philosophy has been implemented from the outset - a meticulous attention to detail and determination not to accept 'second best'.

Overseen by a passionate and dedicated management team, applying creative excellence, specifying the finest of materials and brought together by highly skilled teams of master builders, interior and landscape specialists, Runnymede ensures its reputation is secured now and into the future.

The award-winning Runnymede brand of new homes encompasses elegantly designed apartments and houses in attractive gated courtyard settings, through to individually designed family houses and imposing mansions.

The scale and design of a Runnymede home is naturally a variable - designed to suit a specific location and home buyer, what never changes is the care and attention in the design, selection of materials and dedication to build quality.















THE ART IS DEVELOPING NEW HOMES PEOPLE WILL BE PROUD TO LIVE IN

The same care and attention in creating the new homes is applied to looking after our home owners. From the moment you reserve your new Runnymede home, we aim to make the experience enjoyable and informative each step of the way.

Our goal is to take care of you, not just when you are buying, but also after you have moved into your new home. In many cases we are able to assist our purchasers in making individual specification choices for their property* and we will make every effort to accommodate our client's requests.

Ensuring that the living experience meets every buyer's expectation is always our priority.

A Runnymede home can only be found in some of the finest settings of Surrey and its neighbouring counties - we believe our brand of new homes is widely recognised as a hallmark of the highest standard, not only in these locations, but well beyond. The awards and accolades we receive continue to substantiate this claim.







FOXFIELD
WEST CLANDON
GUILDFORD DESIGN AWARDS
WINNERS 2020



ALVASTON
GUILDFORD
SURREY PROPERTY AWARDS
WINNERS 2022









HASLEMERE HEIGHTS, HILL ROAD, HASLEMERE, SURREY, GU27 2JP PRELIMINARY DETAILS - PLEASE CONTACT THE SELLING AGENT FOR FURTHER DETAILS.





Telephone: 01932 858 991 Email: info@runnymedehomes.co.uk Web: www.runnymedehomes.co.uk